## **MicroStrat**

## A Cross-Continental High Altitude Balloon Mission for Astrobiology Research

Research Associates: NASA Ames Space Life Sciences Training Program (SLSTP) 2017 PI: David J. Smith (NASA Ames Research Center) Eclipse Ballooning Project Director: Angela Desjardins (Montana State University) Co-Is: Parag Vaishampayan and Arman Seulemezian (Jet Propulsion Laboratory) Co-Is: Chris Mason, Alexa McIntyre (Weill Cornell Medicine)








Photo Credit: EBARC Henry-1





### https://www.nasa.gov/ames/research/space-biosciences/david-j-smith-laboratory






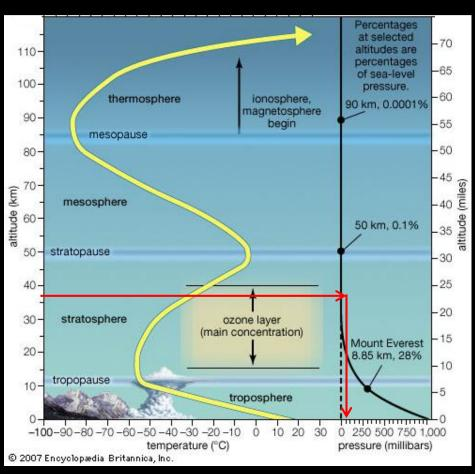
# Astrobiology is the study of the origin, evolution, distribution, and future of life in the universe.



### The stratosphere is part of a Radiation Continuum (Ground < Near Space < Low Earth Orbit < Deep Space)




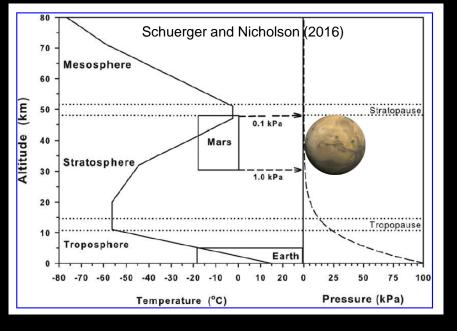
## Earth's Atmosphere





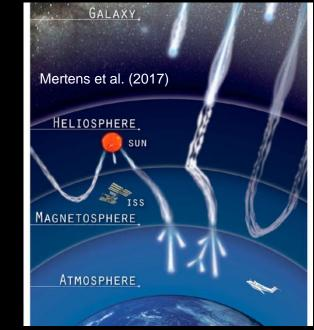
### Using the stratosphere as a Mars analog environment





### Overview of Near Space Conditions

There are two sources of cosmic rays: (1) the ever-present galactic cosmic rays (**GCR**), with origins outside the solar system; (2) solar energetic particles (**SEP**) (or solar cosmic rays)



Location	UVB Total (W m <sup>-2</sup> ) 280-315 nm	UVC Total (W m <sup>-2</sup> ) 100-280 nm	lonizing Radiation (mGy/d)	Pressure (kPa)	Temp (°C)	RH (%)
New Mexico (35 km ASL)	10.6	2.60	0.066	2.84	-30	< 10
Mars (surface)	8.38	3.18	0.200	0.700	-53	<< 1

\*Values averaged from Nicholson et al. (2002), Hassler et al. (2014), Mertens et al. (2017), Khodadad et al. (2017)

Energetic particle radiation from space continuously bombards the Earth's atmosphere. Cosmic radiation has sufficient energy to penetrate deep within the atmosphere and <u>adversely affect biology</u>.

## **Limitation of Ground Based Facilities**

•(1) Expensive to perform, (2) volume limited, and (3) unable to accurately mimic dynamic sunlight levels


•Short-lasting, small in size, and limited by acute doses of radiation; secondary scattering difficult to simulate

• The NASA Space Radiation Laboratory (NSRL) is capable of generating a range of ions from protons to uranium at relevant energies observed beyond LEO (from 50 MeV to 1000 MeV). Beam target size is limited to about 20 x 20 cm<sup>2</sup>. The need to perform studies at very low dose rates to replicate the space environment is not always practical at NSRL due to access limitations and cost.



#### Figures courtesy of NASA BioSentinel science team







## **E-MIST: Recent Results**

50	cie	nce	<b>D N</b> AAA				Autho	rs   Members	O  O  O  O
lome est News	News Sciencelinsider	Journals ScienceShots	Topics Sifter	Careers From the Magazine	About News	Quizies	Sear	th -	٩
				$\land$					
					ĩ		1		1000

An 8-hour stratospheric flight on the NASA E-MIST balloon killed off even the hardiest microbes.

David J. Smith/NASA

## UV light could easily kill microbial stowaways to Mars

By Joshua Sokol Mar. 28, 2017, 2:15 PM ASTROBIOLOGY Volume 17, Number 4, 2017 Mary Ann Liebert, Inc. DOI: 10.1089/ast.2016.1549

#### Stratosphere Conditions Inactivate Bacterial Endospores from a Mars Spacecraft Assembly Facility

Christina L. Khodadad,<sup>1</sup> Gregory M. Wong,<sup>2</sup> Leandro M. James,<sup>3</sup> Prital J. Thakrar,<sup>3</sup> Michael A. Lane,<sup>3</sup> John A. Catechis,<sup>1</sup> and David J. Smith<sup>4</sup>

#### Abstract


Every spacecraft sent to Mars is allowed to land viable microbial bioburden, including hardy endosporeforming bacteria resistant to environmental extremes. Earth's stratosphere is severely cold, dry, irradiated, and oligotrophic; it can be used as a stand-in location for predicting how stowaway microbes might respond to the martian surface. We launched E-MIST, a high-altitude NASA balloon payload on 10 October 2015 carrying known quantities of viable *Bacillus pumilus* SAFR-032  $(4.07 \times 10^7 \text{ spores per sample})$ , a radiation-tolerant strain collected from a spacecraft assembly facility. The payload spent 8 h at  $\sim$  31 km above sea level, exposing bacterial spores to the stratosphere. We found that within 120 and 240 min, spore viability was significantly reduced by 2 and 4 orders of magnitude, respectively. By 480 min, <0.001% of spores carried to the stratosphere remained viable. Our balloon flight results predict that most terrestrial bacteria would be inactivated within the first sol on Mars if contaminated spacecraft surfaces receive direct sunlight. Unfortunately, an instrument malfunction prevented the acquisition of UV light measurements during our balloon mission. To make up for the absence of radiometer data, we calculated a stratosphere UV model and conducted ground tests with a 271.1 nm UVC light source (0.5 W/m<sup>2</sup>), observing a similarly rapid inactivation rate when using a lower number of contaminants (640 spores per sample). The starting concentration of spores and microconfiguration on hardware surfaces appeared to influence survivability outcomes in both experiments. With the relatively few spores that survived the stratosphere, we performed a resequencing analysis and identified three single nucleotide polymorphisms compared to unexposed controls. It is therefore plausible that bacteria enduring radiation-rich environments (e.g., Earth's upper atmosphere, interplanetary space, or the surface of Mars) may be pushed in evolutionarily consequential directions. Key Words: Planetary protection-Stratosphere-Balloon—Mars analog environment—E-MIST payload—Bacillus pumilus SAFR-032. Astrobiology 17, 337–350.

# A New Mission of Opportunity

#### August 21st, 2017:

A total solar eclipse ocurred across the United States from Oregon to South Carolina.

Student-built High Altitude Balloons (HABs) were launched from across the country through the Eclipse Ballooning Project run by Montana State (Eclipse.montana.edu) with the main purpose of photographing the eclipse and taking environmental measurements.





Credit: MSU Eclipse Ballooning Project / Creative Commons

MicroStrat = **10** States 34 Teams **39** Balloons 200+ Students 100,000 ft ASL **2** Primary Questions...





# Question 1: During a full solar eclipse, is the stratosphere an even better Mars analog?

	Earth's Middle Stratosphere (~36 km)	Martian Surface (by Curiosity Rover)	Earth's Surface
Pressure	0.962 kPa	0.7kPa	101.325 kPa
UVA (315-400nm)	84.3 W m <sup>-2</sup>	39.0 W m <sup>-2</sup>	2.0 W m <sup>-2</sup>
UVB (280-315nm)	10.6 W m <sup>-2</sup>	8.38 W m <sup>-2</sup>	.007 W m <sup>-2</sup>
UVC (100-280nm)	2.6 W m <sup>-2</sup>	3.18 W m <sup>-2</sup>	Negligible
Ionizing Radiation	.066 mGy/d	.200 mGy/d	.0161 mGy/d (FAA max)
Temperature	$-60^{\circ}C \rightarrow 0^{\circ}C$	$-80^{\circ}C \rightarrow 0^{\circ}C$	$0 \rightarrow 30^{\circ}C$
Relative Humidity	<10%	<1%	Variable



## Question 2: How are microbes affected by Mars-like conditions?

Exposing Microorganisms in the Stratosphere (E-MIST) – Previously-Flown NASA Mission

- Filies hardy bacterial strains to upper atmosphere in order to measure resistance to environmental extremes.
- <u>Astrobiology</u>: Defining the limits of habitability
- <u>Planetary Protection</u>: Understanding the bio-burden we inadvertantly carry into space

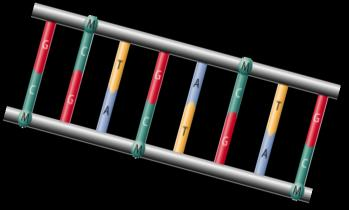


## Post-flight Plan for MicroStrat

- 1. Effect of exposure conditions (duration, temperature, UV, altitude) on spore survival rates
- 2. Genomic differences pre- & post-flight


SNPs, indels, fatal mutations

- Epigenetic changes:
  DNA methylation: spore vs. vegetative states
  & effect of stratospheric conditions
- 4. RNA expression: spore vs. vegetative states



## What Flew?





Paenibacillus xerothermodurans

Spore Forming

Extremely resistant to heat

Found in the soil

Non hazardous - BSL1 bacteria

Isolated from soil outside of spacecraft assembly clean room at Kennedy Space Center

Credit: David J. Smith & Joey Varelas (NASA)

## **Experimental Coupons**



- 10 aliquots (20µL) of samples in sterile water. Roughly 10<sup>7</sup> spores per aliquot.
- Post Flight PVA Peel
- Use liquid PVA solution to peel bacteria off coupon for subsequent analysis.
- Coupon weight: <1g



## Field Kits Sent to All Participating Teams

- Sterile Petri Dish with experimental coupons
- Forceps
- Alcohol disinfecting wipes
- Nitrile gloves
- Sterile Prep Pad
- Industrial Velcro (pre-attached)
- Standard Operating Procedure (w/ pictures for simplicity)
- SDS for all materials







## **Risks and Challenges**

- Descent can be violent, coupon could be dislodged
- Adhesive can fail at subzero temperatures
- May take multiple hours to reclaim payload
- Payloads may be unrecoverable
- Some payload data forfeited
- Contamination of samples is almost inevitable



Credit: EBARC Henry-1

## Photos from the Field (Oregon Team)





Photo Credit: Daniela Bezdan

## Photos from the Field (Oregon Team)



Photo Credit: Daniela Bezdan

OIT microstrat balloon

MICRO STRAT

## Photos from the Field (Oregon Team)

Map

IMEI




Photo Credit: Daniela Bezdan

MICRO STRAT

## **Some Contamination Issues**



 ${\hfill}$  "The payload landed in a soybean field. The coupon came in direct contact with the soybeans and the soil." –Kentucky

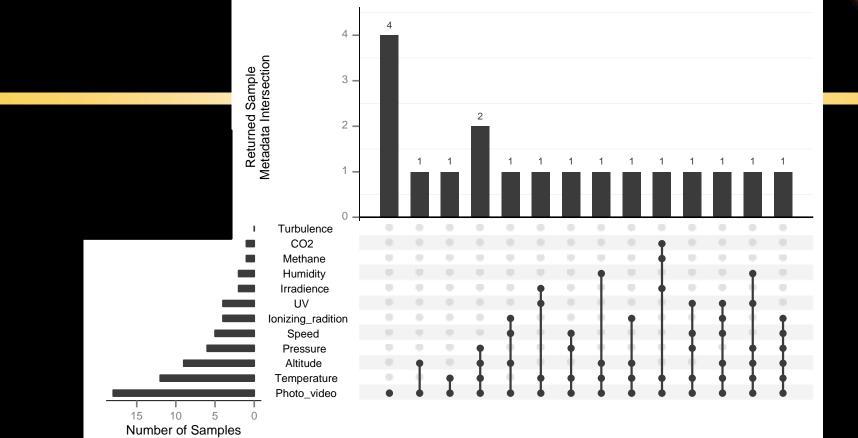
 $\hfill \ensuremath{\bullet}\hfill \ensuremath{\circ}\hfill \ensuremath{\circ}\hfill$ 

•"Since the payload landed in the alfalfa field, it made contact with the plants and soil surrounding it." –Nebraska

• "Still looking for the payload in the pacific" – Oregon

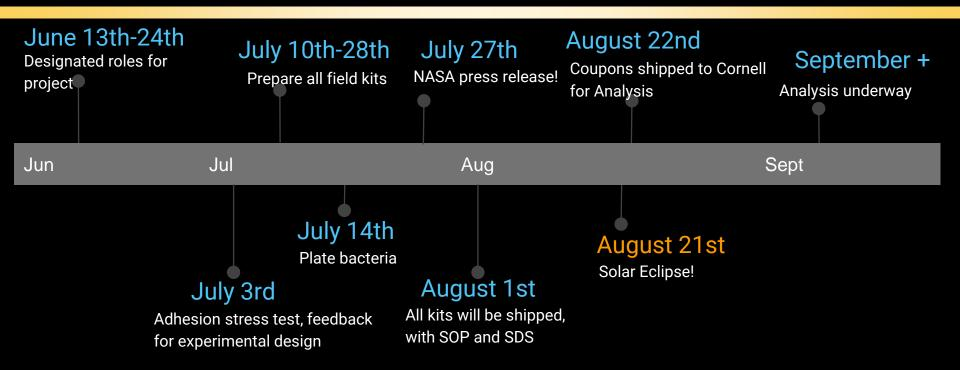
 $\hfill \ensuremath{\bullet}$  "The payload containing the coupon landing upside down in mud/cow feces." – Montana

## Available Metadata



## MicroStrat Timeline and Progress to Date





## Analysis Underway



Credit: David J. Smith & Joey Varelas (NASA)

Credit: Alexa McIntyre

MACS4800 4.0kV 4.0mm x30.0k SE(U)

1.00um

## Analysis Underway





### **Student Flight Opportunities on Large NASA Balloons**

### http://laspace.lsu.edu/hasp/





## Acknowledgements

Astrobiology Program (SMD/Planetary Science Division), Space Biology Program (HEOMD/SLPSRA) Montana Space Grant / Eclipse Ballooning Project (Montana State University)

Photo credit: Shepherd Kruse (Colorado Team)

Julia Adams, Sophie Benson, Tristan Caro, Sawan Dalal, Aimee Johnson, Ons M'Saad, Lily Neff, Andrew Pelos, Esther Putman, Maya Ramachandran, Angela Des Jardins, Alexa McIntyre, Daniella Bezdan, Christopher Mason, Parag Vaishampayan, Arman Seulemezian... all MicroStrat Teams and many more contributors!